

## Seasoned Loans Structured Transaction Trust, Series 2023-1 ("SLST 2023-1")

## **Investor Presentation**

October 2023



Information contained in this presentation is current as of October 2023.

For further information on this transaction see the <u>SLST 2023-1 Offering Circular on FreddieMac.com</u>

### Disclaimer



#### Notice to all Investors:

This presentation (the "Presentation") is not an offer to sell any Freddie Mac securities. Offers for any given security are made only through applicable offering circulars, private placement memoranda and related supplements, which incorporate Freddie Mac's Annual Report on Form 10-K for the year ended December 31, 2022, filed with the SEC on February 22, 2023, and all other reports or documents that Freddie Mac files with the SEC pursuant to Sections 13(a), 13(c) or 14 of the Exchange Act, excluding any information "furnished" to the SEC on Form 8-K. Content in this Presentation is not reflective of current market/spreads and is not indicative of any future Freddie Mac offerings. Please use this Presentation for informational purposes only.

The information contained in this Presentation (the "Information") has been provided by one of BofA Securities, LLC ("BofA Securities"), Citigroup Global Markets Inc. ("Citigroup"), Nomura Securities International, Inc. ("Nomura") and R. Seelaus & Co., LLC ("Seelaus") each a "Dealer" and collectively, the "Dealers") and is preliminary and subject to change. The Information does not include all of the information relating to the Mortgage Loan population for this transaction (the "Mortgage Pool"), or the securities to be issued and collateralized by such Mortgage Loans (the "Certificates"). As such, the Information may not reflect the impact of all structural characteristics of the securities. The assumptions underlying the Information, including structure and the composition of the Mortgage Pool, may be modified from time to time to reflect changed circumstances. This document may be amended, superseded or replaced by subsequent term sheets, "roadshow" materials and/or updated pool information and will be superseded by the applicable offering circular (the "Offering Circular") or private placement memorandum (the "Private Placement Memorandum") in all respects, which will describe the final terms and conditions of the securities. Any offering of securities will occur only in accordance with the terms and conditions set forth in the Offering Circular or Private Placement Memorandum. In the event of any inconsistency between the information included in his Presentation and the Offering Circular and/or the Private Placement Memorandum, the Offering Circular and/or Private Placement Memorandum, as applicable, relating to the securities discussed in this communication. The final Offering Circular or final Private Placement Memorandum will contain data that is current as of its publication date and after publication may no longer be complete or current. A final Offering Circular or final Private Placement Memorandum may be obtained from the joint bookrunner BofA Securities by calling 800-294-1322.

The Information is preliminary and subject to final structural, accounting and legal review as well as final changes to the composition of the underlying mortgage loans. The analyses, calculations and valuations herein are based on certain assumptions and data provided by third parties that may vary from the actual characteristics of the underlying mortgage loans relating to the Certificates. Neither the Dealers nor Freddie Mac have verified these analyses, calculations or valuations. Material contained within the Information may also be based on assumptions regarding market conditions and other matters as reflected herein, and such assumptions may not coincide with actual market conditions or events. Neither the Dealers nor Freddie Mac have undertaken to update or amend the Information since the date it was issued. More current information may be available publicly from other sources.

The Certificates are being offered when, as and if issued. In particular, you are advised that these Certificates, and the underlying mortgage loans, are subject to modification or revision (including, among other things, the possibility that one or more classes of Certificates may be split, combined or eliminated), at any time prior to issuance or availability of the final Offering Circular or Private Placement Memorandum. Any decision to invest in the Certificates described herein should be made after reviewing the final Offering Circular or Private Placement Memorandum, conducting such investigations as the investor deems necessary and consulting the investor's own legal, accounting and tax advisors in order to make an independent determination of the suitability and consequences of an investment in the Certificates.

## Disclaimer



#### Notice to all Investors:

The investment described in this Presentation is a complex financial product. These Certificates are complex instruments intended for sale only to sophisticated investors who understand and assume the risks involved with the purchase thereof. The risks associated with the Certificates may significantly reduce an investor's expected yield and expected return of principal, and/or reduce an investor's ability to sell or obtain market value information about the Certificates. Investors should independently evaluate the risks associated with the Certificates and consult their own professional advisors. These risks may include, but may not be limited to the following:

- The performance of the underlying mortgage loans may be correlated with economic or other factors that may diminish the value of the Certificates.
- The performance of the underlying mortgage loans and the value of the Certificates may be largely dependent on the quality of the origination, performance history, and servicing of the underlying mortgage loans.
- The value of the Certificates may be diminished by market conditions unrelated to the performance of the Certificates.

This Presentation shall not constitute an underwriting commitment, an offer of financing, an offer to sell or the solicitation of an offer to buy any Certificates described herein, each of which shall be subject to the Dealers' internal approvals. No transaction or services related thereto is contemplated without the Dealers' subsequent formal agreement. The Dealers are not acting as a fiduciary, advisor or agent.

Prior to entering into any transaction with respect to the Certificates, you should determine, without reliance upon any Dealer or its affiliates, the economic risks and merits, as well as the legal, tax and accounting characterizations and consequences of the transaction, and independently determine that you are able to assume these risks. In this regard, by acceptance of this Presentation, you acknowledge that you have been advised that (a) the Dealers are not in the business of providing legal, tax or accounting advice, (b) you understand that there may be legal, tax or accounting risks associated with the transaction, (c) you should receive legal, tax and accounting advice from advisors with appropriate expertise to assess relevant risks, and (d) you should apprise senior management in your organization as to the legal, tax and accounting advice (and, if applicable, risks) associated with this transaction and the Dealers' disclaimers as to these matters.

Prospective investors should inform themselves and take appropriate advice as to any applicable legal requirements and any applicable taxation and exchange control regulations in the countries of their citizenship, residence or domicile which might be relevant to the subscription, purchase, holding, exchange, redemption or disposal of any Certificates.

Targets are objectives and should not be construed as providing any assurance or guarantee as to the results that may be realized in the future from investment in any asset or asset class described in the Presentation. Please be advised that any targets shown in the Presentation are subject to change at any time and are current as of the date of this presentation only. In addition, the information contained therein includes observations and/or assumptions and involves significant elements of subjective judgment and analysis. No representations are made as to the accuracy of such observations and assumptions and there can be no assurances that actual events will not differ materially from those assumed. In the event any of the assumptions used in the Presentation do not prove to be true, results are likely to vary substantially from those discussed therein.

A prospective investor in the Certificates must conduct its own independent review and due diligence to make its own assessment of the merits and risks of making an investment in, perform its own legal, accounting and tax analysis and conclude that the investment in the Certificates (i) is fully consistent with the investor's financial requirements and financial condition, investment objectives and risk tolerance; (ii) complies and is fully consistent with all investment policies, guidelines and restrictions applicable to the investor; and (iii) is a fit, proper and suitable investment for the investor.

This Presentation is confidential and may not be reproduced or transferred, in whole or in part, to any other party that is not an employee, officer, director, or authorized agent of the recipient without the express written consent of Freddie Mac. No person has been authorized to give any information or to make any representation, warranty, statement or assurance not contained in the Offering Circular or Private Placement Memorandum and, if given or made, such other information or representation, warranty, statement or assurance must not be relied upon. Each person accepting these materials agrees to return them promptly upon request.

The Information may not be forwarded or provided by you to any other person. An investor or potential investor in the Certificates (and each employee, representative, or other agent of such person or entity) may disclose to any and all persons, without limitation, the tax treatment and tax structure of the transaction (as defined in United States Treasury Regulation Section 1.6011-4) and all related materials of any kind, including opinions or other tax analyses, that are provided to such person or entity. However, such person or entity may not disclose any other information relating to this transaction unless such information is related to such tax treatment and tax structure.

#### **Notice to Canadian Investors:**

The Certificates may be sold only to purchasers purchasing, or deemed to be purchasing, as principal that are accredited investors, as defined in National Instrument 45-106 Prospectus Exemptions or subsection 73.3(1) of the Securities Act (Ontario), and are permitted clients, as defined in National Instrument 31-103 Registration Requirements, Exemptions and Ongoing Registrant Obligations. Any resale of the Certificates must be made in accordance with an exemption from, or in a transaction not subject to, the prospectus requirements of applicable securities laws.

## **Table of Contents**



- **1. Program Summary**
- 2. Transaction Timeline
- 3. Collateral and Structure
- **4.** Key Transaction Features
- 5. Servicing and Program Support
- 6. Historical Deal Performance and Model Data

- 7. Historical Cohort Performance
- 8. Data Stratifications
- 9. SLST Transaction Comparison
- **10.** Freddie Mac Key Contacts

## **Program Summary**



CONFIDENTIAL SLST 2023-1 Prepared by Investments and Capital Markets © Freddie Ma

## **Program Summary**



- Freddie Mac's \$310.0 million SLST 2023-1 securitization is the sixteenth transaction backed by re-performing and non-performing single-family mortgage loans ("RPLs")
  - The underlying mortgage loans (the "Mortgage Loans") were either previously securitized in Freddie Mac Participation Certificates ("PCs") or Freddie Mac Uniform Mortgage Backed Securities ("UMBS") and then bought out of the respective PC or UMBS by Freddie Mac, or retained by Freddie Mac in whole loan form since acquisition
- The Trust will issue the Securities, including guaranteed senior certificates (the "Guaranteed Certificates") and non-guaranteed subordinate certificates (the "Subordinate Certificates")
  - Freddie Mac auctioned the right to purchase the Subordinate Certificates and such right was awarded to RCF II Loan Acquisition, LP (the "Purchaser")
  - No later than 60 days after closing, the Purchaser will be required to appoint a collateral administrator (the "Collateral Administrator") to oversee the servicing, management and disposition of the Mortgage Loans by the Servicers in accordance with the Pooling and Servicing Agreement ("PSA")
  - The current servicers (the "Servicers") are Specialized Loan Servicing, LLC ("SLS") and NewRez LLC d/b/a Shellpoint Mortgage Servicing ("SMS"). If the Collateral Administrator provides notice to Freddie Mac within 60 days of the Closing Date, the Collateral Administrator will have the right to choose a different third-party Servicer, who is a Freddie Mac approved Servicer.

## What's New in 2023



- Additional guaranteed senior classes:
  - Previous Class A-1 has been split into 5 sequential pieces that MACR into the A-1 / A-2
  - Uncapped and high-capped floaters (with Guarantor Cap Payment) created as MACRs off the A-1 and A-2 bonds
    - Uncapped floaters indexed to SOFR
    - Capped floaters indexed to SOFR with cap of 7.0% and 7.5%
- The Optional Redemption Right may be exercised in October 2028 and monthly thereafter, at par
- Redefined Retained Certificates:
  - Until October 2028, 100% of the Class M, Class B, and Class XS Certificates
  - Beginning in November 2028, 100% of the Class B and Class XS Certificates
- Revised Retention Requirements:
  - Purchaser is required to hold 100% of the Retained Certificates for at least 2 years
  - Beginning in November 2025 through October 2028, the Purchaser or the Retained Certificateholder, as applicable, has the right to sell 100% of the Retained Certificates to a single purchaser
  - Beginning in November 2028, subject to certain conditions, the Retained Certificateholder or the holder of the Class M Certificates may:
    - Sell all or a portion of the Class M Certificates
    - Sell 100% of the Retained Certificates to a single purchaser
- The Restricted Mortgage Loans Threshold increased from 0.65% to 0.75%
- Revised FHFA RPL guidelines require borrowers first be evaluated for a Payment Deferral of principal and interest before being evaluated for a Modification
  - o A Payment Deferral is a deferral of delinquent principal interest only into a non-interest bearing balance
  - o A Payment Deferral will not be considered a Modification
  - o A Mortgage Loan is limited to:
    - 12 cumulative months of principal and/or interest deferred for Payment Deferrals
    - One Modification per year and no more than two Modifications over the life of the deal

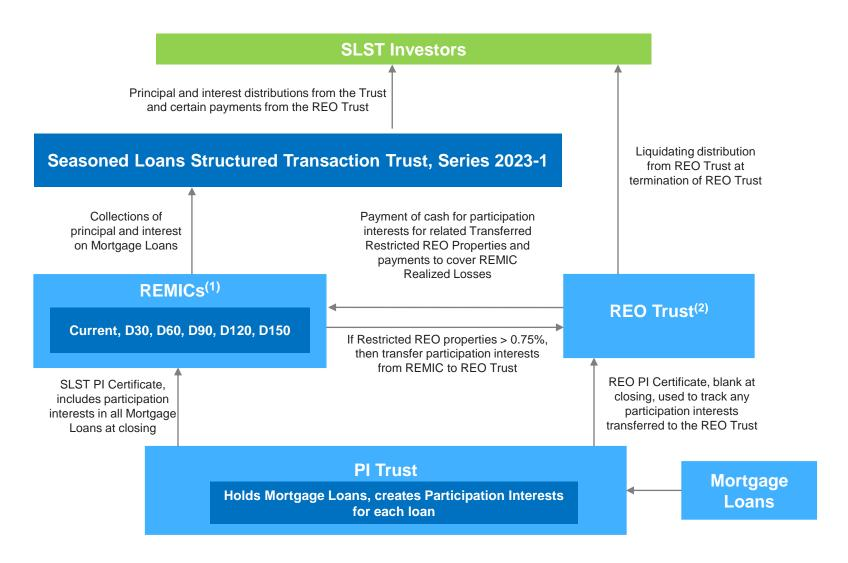
## Summary of changes made in 2022



- On the Closing Date, the Mortgage Loans will be deposited into the Freddie Mac Participation Interest Trust, which
  will create a participation interest for each Mortgage Loan. Freddie Mac will sell all of the participation interests to
  the SLST Trust. The REO Trust will be formed for the purpose of holding participation interests related to certain
  Restricted REO Properties
  - Includes Mortgage Loans that are 90+ days delinquent, but less than 180 days delinquent, as of the Cut-Off Date. Mortgage Loans that are 120 days or 150 days delinquent as of the Cut-Off Date have an AVM LTV <=</li>
  - Mortgage Loans 90+ days delinquent as of the Cut-Off Date (with certain exclusions based on certain cashflowing and modification criteria) are referred to as Restricted Mortgage Loans
- Restricted Mortgage Loans that become REO Properties will be referred to as Restricted REO Properties. The
  percentage of Restricted REO Properties in the REMIC will be monitored. If such percentage exceeds the
  Restricted Mortgage Loans Threshold, certain participation interests related to such Restricted REO Properties will
  be transferred to the REO Trust
- The winning Bidder will no longer be required to make a deposit towards the Class SUB Certificates







(1) Includes "Restricted Mortgage Loans", which are 90 or more days delinquent as of the Cut-Off Date, excluding any such Mortgage Loan that (i) had the due date for payment moved forward at least five months in the six months preceding the Cut-Off Date, (ii) made payments in at least two months out of the six months preceding the Cut-Off Date, and (iii) was not modified in the six months ending on the Cut-Off Date.

(2) The REO Trust will not represent an interest in any REMIC or be an asset of any REMIC

## Retained Portfolio and Less Liquid Assets



- As of June 30, 2023, Freddie Mac's total retained portfolio balance was \$111.1 billion, which is comprised in part of Less Liquid
  Assets<sup>(1)</sup>
- A significant portion of Less Liquid Assets are single-family residential mortgage loans, which are the focus of both loan sales and securitization efforts
- A varying amount of these assets are bought out of MBS and into the retained portfolio monthly
- Freddie Mac has been actively reducing these assets via economically reasonable transactions

Description	6/30/2022	6/30/2023	Year over Year Change
	(\$ in Billions)	(\$ in Billions)	(\$ in Billions)
Total Seasoned Unsecuritized Mortgage Loans	\$25.4	\$28.2	\$2.8

<sup>(1)</sup> Less Liquid Assets include single-family RPLs and seriously delinquent loans, multifamily unsecuritized mortgage loans not in the securitization pipeline, certain Freddie Mac mortgage-related securities and non-agency mortgage-related securities not guaranteed by the GSEs

## Freddie Mac Seasoned and Legacy Loan Activity



#### Approximately \$87 Billion from 2011 through September 2023

#### **MBS - Fully Guaranteed Securitizations**

Re-Performing and Modified Pools
\$30.4 billion settled since 2011
Primarily 6+ months clean pay history
Serviced to Freddie Mac Guide
No forborne UPB
No servicing change

#### SCRT - RPL Senior/Sub(1)

Guaranteed Seniors / Non-guaranteed Subs

\$34.9 billion settled since Q4 2016

Up to 1 month delinquent

Bankruptcy loans that are at least 6 months clean pay

Not serviced to Freddie Mac Guide

Includes forborne UPB

Freddie Mac selects servicer for the trust

#### **NPL Sales**

SPO and EXPO Offerings
\$9.7 billion settled since 2014
Primarily 12+ months delinquent
Not serviced to Freddie Mac Guide
Includes forborne UPB
NPL buyer selects servicer

#### **SLST - RPL Structured Sales**

Guaranteed Seniors / Non-guaranteed Subs
\$12.1 billion settled since Q4 2016

Primarily inconsistent pay RPLs and moderately DQ NPLs

Not serviced to Freddie Mac Guide

Includes forborne UPB

Buyer of subs selects servicer for the trust(2)

Source: Press Releases on FreddieMac.com

<sup>(1)</sup> Prior to 2022, loans were at least 6 months clean pay and bankruptcy loans were excluded. Prior to 2020, loans were at least 12 months clean pay and bankruptcy loans were excluded (2) Beginning in 2020. Freddie Mac selects the initial servicer(s) for the trust. The purchaser of the Subordinate Certificates may choose to transfer servicing after the Closing Date

# Transaction Timeline



CONFIDENTIAL SLST 2023-1 Prepared by Investments and Capital Markets © Freddie Ma

## **Key Dates**



- August 31<sup>st</sup>: Initial Disclosure Date
- September 30<sup>th</sup>: Cut-off Date
- October 2<sup>nd</sup>: Begin Sub Marketing / Data Room Opens
- October 13<sup>th</sup>: Pre-Access Qualification Due Date
- October 16<sup>th</sup>: Bid Due Date (by 11:00am Eastern Time)
- October 16<sup>th</sup>: Bid Award/Trade Date
- October 16<sup>th</sup>: Expected Senior Marketing Start
- October 18<sup>th</sup>: Expected Pricing of Certificates
- October 26<sup>th</sup>: Closing Date

Se	ptem	ber	20	<b>)2</b> 3
----	------	-----	----	-------------

S	M	Т	W	Т	F	S
				31	1	2
3	4	5	6	7	8	9
10	11	12	13	14	15	16
17	18	19	20	21	22	23
24	25	26	27	28	29	30

9 10 11 12 13 14 8 15 16 17 18 19 20 21 22 23 24 25 26 27 28

5

6

October 2023

- Holidays
- Data Room Opens
- Pre-Access Qualification Due Date

Bid Due Date/Bid Award Date

Expected Pricing

31

Closing Date

2

30

29

# Collateral and Structure



CONFIDENTIAL SLST 2023-1 Prepared by Investments and Capital Greddie Markets Freddie Markets

## SLST Collateral – 2020-2023 Deals



	Description	SLST 2020-2	SLST 2020-3	SLST 2021-1	SLST 2021-2	SLST 2022-1	SLST 2022-2	SLST 2023-1
		at Settle	at Settle	at Settle	at Settle	at Settle	at Settle	at Settle
	As of Date	August 31, 2020	October 31, 2020	April 30, 2021	June 30, 2021	April 30, 2022	September 30, 2022	September 30, 2023
	% Modified	89%	89%	66%	88%	86%	94%	89%
	% Freddie Mac PDP Only <sup>(1)</sup>	6%	5%	8%	6%	7%	3%	6%
	% Adjustable-Rate Mortgage Loan	2.7%	0.7%	3.3%	2.6%	1.2%	0.7%	1.1%
_	Loan Count	10,185	4,486	6,814	5,139	2,731	1,326	2,094
<u> </u>	Total UPB (including forborne UPB) in millions of USD	\$1,508	\$638	\$809	\$772	\$386	\$230	\$310
General	Forborne UPB in millions of USD	\$105	\$41	\$35	\$66	\$27	\$20	\$14
ပ	% UPB Forborne	7.0%	6.4%	4.3%	8.6%	7.1%	8.8%	4.4%
	% of Loans with a Forbearance (non-interest bearing) UPB	44.5%	45.3%	33.8%	55.0%	49.4%	49.8%	33.0%
	% of Loans in a Temporary Forbearance Plan and Current	3.7%	5.0%	1.5%	1.6%	0.6%	0.5%	N/A
	% of Loans in a Temporary Forbearance Plan and Delinquent	11.8%	12.9%	5.7%	5.5%	4.3%	8.9%	N/A
	Avg. Loan Size in thousands of USD	\$148	\$142	\$119	\$150	\$141	\$174	\$148
d)	Weighted Average Note Rate at Origination <sup>(2)</sup>	6.2%	5.9%	5.7%	6.1%	5.6%	6.0%	5.3%
Rate	Weighted Average Current Note Rate <sup>(2)</sup>	4.7%	4.7%	5.0%	4.6%	4.6%	4.2%	4.3%
	Weighted Average Effective Note Rate <sup>(3)</sup>	4.4%	4.4%	4.8%	4.2%	4.3%	3.8%	4.1%
Note	Weighted Average Terminal Note Rate <sup>(2)(4)</sup>	4.7%	4.8%	5.1%	4.7%	4.7%	4.2%	4.3%
_	Weighted Average Terminal Effective Note Rate <sup>(3)(4)</sup>	4.4%	4.5%	4.8%	4.3%	4.3%	3.8%	4.1%
	Weighted Average Loan Age from Origination (months) <sup>(5)</sup>	160	159	160	168	161	173	151
	Weighted Average Loan Age from Modification (months) (5)	50	42	34	38	30	27	29
	Weighted Average Remaining Term to Maturity (months) (5)	367	370	326	371	376	410	400
စ္	Weighted Average Updated LTV (FHFA Indexed)	60%	57%	51%	59%	48%	51%	56%
Score	Weighted Average AVM Current LTV	65%	58%	49%	54%	46%	57%	44%
t S	% of Loans with AVM Current LTV > 105%	4.9%	3.6%	1.0%	2.0%	1.0%	4.9%	0.5%
LTV/Credit	Weighted Average BPO Current LTV	71%	65%	54%	63%	52%	58%	47%
يِّ	% of Loans with BPO Current LTV > 105%	10.2%	8.4%	3.5%	6.5%	2.3%	6.0%	1.3%
_ ≥	Non-Zero Weighted Average Credit Score at Origination	667	673	677	671	679	673	685
	Non-Zero Weighted Average Current Credit Score	607	612	605	619	588	619	590
	% of Loans in Judicial Foreclosure State	45.2%	51.4%	46.1%	48.2%	46.9%	49.1%	42.6%
	% of Loans with MI	15.7%	15.5%	15.5%	15.3%	18.5%	18.4%	23.1%
	% of Loans with Step-Rate at Modification	15.1%	11.6%	5.5%	12.4%	5.1%	6.7%	2.2%
	Weighted Average Number of Months Clean Pay History	3	3	3	3	1	2	3
	% of Loans with 1-5 Months Clean Pay History	40%	42%	48%	43%	32%	33%	23%
≥	% of Loans with 6-11 Months Clean Pay History	21%	16%	21%	18%	8%	16%	28%
History	% of Loans with 12+ Months Clean Pay History	2%	3%	2%	2%	0%	1%	1%
Ξ	% of Loans that are Current	63%	61%	70%	63%	41%	50%	52%
Pay	% of Loans that are 30-59 Days Delinquent	22%	25%	21%	24%	27%	18%	25%
Δ.	% of Loans that are 60-89 Days Delinquent	11%	10%	8%	11%	16%	13%	13%
	% of Loans that are 90+ Days Delinquent	4%	4%	1%	2%	17%	18%	9%
	Servicer	SPS	SMS	SLS	SPS, CLS	SLS, SMS	RPS, SPS	SLS, SMS

<sup>(1) %</sup> Freddie Mac PDP only is a subset of % Modified

<sup>(2)</sup> Note rates are weighted by Interest Bearing Unpaid Principal Balance only

<sup>(3)</sup> Note rate multiplied by ratio of the aggregate Interest Bearing Unpaid Principal Balance over aggregate UPB

<sup>(4)</sup> Weighted average of fixed-rate or maximum step-rate over the life of each Mortgage Loan. Excludes any ARMs

<sup>(5)</sup> Calculated based on next due date

## Indicative SLST 2023-1 Structure



					Ov	erview <sup>(1)</sup>				
Base Class	Offered Class	Initial Class Principal/Notional Amount	% UPB	Initial Credit Enhancement %	Approximate Initial Class Coupon %	WAL (years) <sup>(2)</sup>	Principal Window (months) <sup>(2)</sup>	Coupon Type	Mandatory Guarantor Repurchase Date/Stated Final Distribution Date	Class Type
	A-1	\$215,048,000	69.38%	7.50%	3.250%	5.30	1-120	Fixed	October 2033	Guaranteed/Senior/ Sequential/MACR
<b>AF</b> (3)(4)	A-2	\$71,682,000	23.12%	7.50%	3.250%	10.00	120-120	Fixed	October 2033	Guaranteed/Senior/ Sequential/Exchangeable
	Α	\$286,730,000	92.50%	7.50%	3.250%	6.48	1-120	Fixed	October 2033	Guaranteed/Senior/ MACR
	M	\$10,849,000	3.50%	4.00%	5.000%	10.41	73-120	Fixed/Net WAC(5)	October 2063	Non-Guaranteed/ Subordinate/Exchangeable
	В	\$12,400,095	4.00%	0.00%	2.500%	10.59	N/A	Fixed/Net WAC(5)	October 2063	Non-Guaranteed/ Subordinate/Exchangeable
N/A	xs	\$309,979,095(6)	N/A	N/A	N/A	N/A	N/A	(7)	N/A	Non-Guaranteed/Excess Servicing Strip/Exchangeable
	BES	\$12,400,095	4.00%	0.00%	2.500%	10.59	N/A	Fixed/Net WAC	October 2063	Non-Guaranteed/ Subordinate/MACR
	SUB	\$23,249,095	7.50%	0.00%	3.666%	10.51	73-120	Fixed/Net WAC	October 2063	Non-Guaranteed/ Subordinate/MACR
Total		\$309,979,095	100.00%							

(1) Figures shown are as of September 30, 2023

(2)	3				
(2)	Pricing Assumptions	VPR	CDR	Severity	Optional Redemption/Clean-Up Call
	SLST 2023-1	Ramp from 3% to 6% over 36 months	Ramp from 0% to 2% over 36 months	30%	Not Exercised

<sup>(3)</sup> The Class AF Certificates, not offered on the Closing Date, will be deposited into a REMIC and tranched sequentially into the Class A-1-2, Class A-1-3, Class A-1-4, Class A-1-5 and Class A-2 Certificates

<sup>1)</sup> If the Guaranteed Certificates have not been redeemed by the Majority Representative in connection with its Optional Redemption Right or otherwise paid in full by the Distribution Date in October 2033, effective on the Distribution Date in November 2033 and thereafter, the coupon of the Class AF Certificates will become a floating rate at a per annum rate, not less than 0.000%, equal to the lesser of (i) SOFR plus 2.000% and (ii) 7.000%

<sup>(5)</sup> The Class Coupon of the Class M and Class B Certificates for each Distribution Date will be a per annum rate equal to the lesser of (i) 5.000% and 2.500%, respectively, and (ii) the related Subordinate Certificates Net WAC for such Distribution Date. To the extent the Class Coupon of the Class M or Class B Certificates is limited by the related Subordinate Certificates Net WAC, such Certificates will be entitled to Coupon Cap Shortfalls for such Class of Certificates

<sup>(7)</sup> The Class XS Certificates are entitled to the Excess Servicing Amount received on the Mortgage Loans

## Preliminary Guaranteed Senior Certificates



	Indicative Preliminary Guaranteed Senior Offerings <sup>(1)</sup>									
Base Class	Offered Class	Maximum Initial Class Principal/Notional Amount	Approximate Initial Class Coupon %	WAL (years) <sup>(2)</sup>	Principal Window (months)(2)	Class Type				
	A-1-1	\$40,000,000	3.250%	1.11	1-25	Sequential/Exchangeable				
	A-1-2	\$40,000,000	3.250%	2.89	25-45	Sequential/Exchangeable				
A-1	A-1-3	\$40,000,000	3.250%	4.61	45-67	Sequential/Exchangeable				
	A-1-4	\$40,000,000	3.250%	6.74	67-97	Sequential/Exchangeable				
	A-1-5	\$55,048,000	3.250%	9.55	97-120	Sequential/Exchangeable				
	A-1	\$215,048,000	3.250%	5.30	1-120	Sequential/MACR				
A-1	A-1B	\$215,048,000	3.000%	5.30	1-120	Sequential/Strip Down/MACR				
	A-110	\$13,440,500(3)	4.000%	5.30	N/A	Interest Only/MACR				
	A-2	\$71,682,000	3.250%	10.00	120-120	Sequential/Exchangeable				
A-2	A-2B	\$71,682,000	3.000%	10.00	120-120	Sequential/Strip Down/MACR				
	A-2IO	\$4,480,125 <sup>(3)</sup>	4.000%	10.00	N/A	Interest Only/MACR				
	Α	\$286,730,000	3.250%	6.48	1-120	Pass-Through/MACR				
Α	AB	\$286,730,000	3.000%	6.48	1-120	Pass-Through/Strip Down/MACR				
	A-IO	\$17,920,625(3)	4.000%	6.48	N/A	Interest Only/MACR				
	UF	\$286,730,000	SOFR + [], Uncapped	6.48	1-120	Pass-Through/Floater/MACR				
Α	VF	\$286,730,000	SOFR + [], 7.0% Cap	6.48	1-120	Pass-Through/Floater/MACR				
	WF	\$286,730,000	SOFR + [], 7.5% Cap	6.48	1-120	Pass-Through/Floater/MACR				
	Total	\$309,979,095								

. ,	As of September 30, 2023. The Mandatory Guarantor Repurchase Date for all Guaranteed Certificates is October 2033							
Pricing Assumptions VPR CDR Severity Optional Redemption/Clean-Up Call								
	SLST 2023-1	Ramp from 3% to 6% over 36 months	Ramp from 0% to 2% over 36 months	30%	Not Exercised			

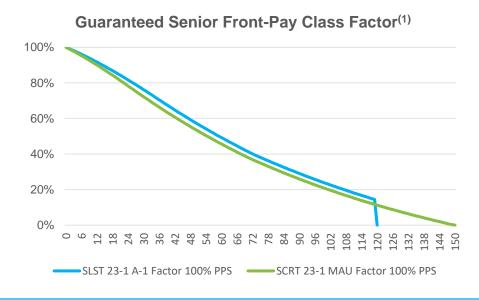
(3) Class Notional Amount





#### **Pricing Speed Bond Comparison**

Class	Coupon	WAL (years) <sup>(1)</sup>	Principal Window (months) <sup>(1)</sup>	Pricing Spread <sup>(2)</sup>	Pricing Date
SLST 2023-1 A-1	3.250%	5.30	1-120	N/A	10/18/2023 (Expected)
SCRT 2023-1 MAU	3.250%	5.11	1-150	I + 106 bps	8/2/2023



## Attributes of SLST 2023-1 Class A-1 Certificates

- Guaranteed by Freddie Mac
- Fixed Rate Coupon
- The Class A-1 final maturity date is at year 10
- The Majority Representative may call the deal at year 5 and monthly thereafter. In such case, the Class A-1 Certificates will receive 100% of the Class Principal Amount

(1)	Pricing Assumptions VPR		CDR	Severity	Optional Redemption/Clean-Up Call
	SLST 2018-2 and later	Ramp from 3% to 6% over 36 months	Ramp from 0% to 2% over 36 months	30%	Not Exercised
	SCRT 2023-1 (Group M)	Ramp from 5% to 8% over 24 months	Ramp from 0% to 1% over 36 months	25%	N/A/Not Exercised

<sup>(2)</sup> Represents pricing level (spread to interpolated yield curve) as of the respective pricing date

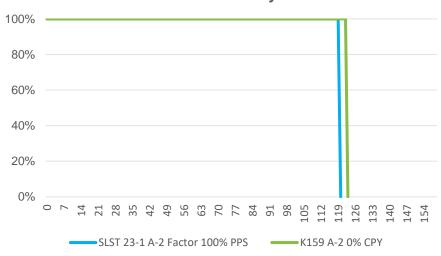




#### **Pricing Speed Bond Comparison**

Class	Coupon	WAL (years) <sup>(1)</sup>	Principal Window (months) <sup>(1)</sup>	Pricing Spread <sup>(2)</sup>	Pricing Date
SLST 2023-1 A-2	3.250%	10.00	120-120	N/A	10/18/2023 (Expected)
K159 A-2	4.500%	10.29	123-123	J + 70 bps	9/6/2023





#### Attributes of SLST 2023-1 Class A-2 Certificates

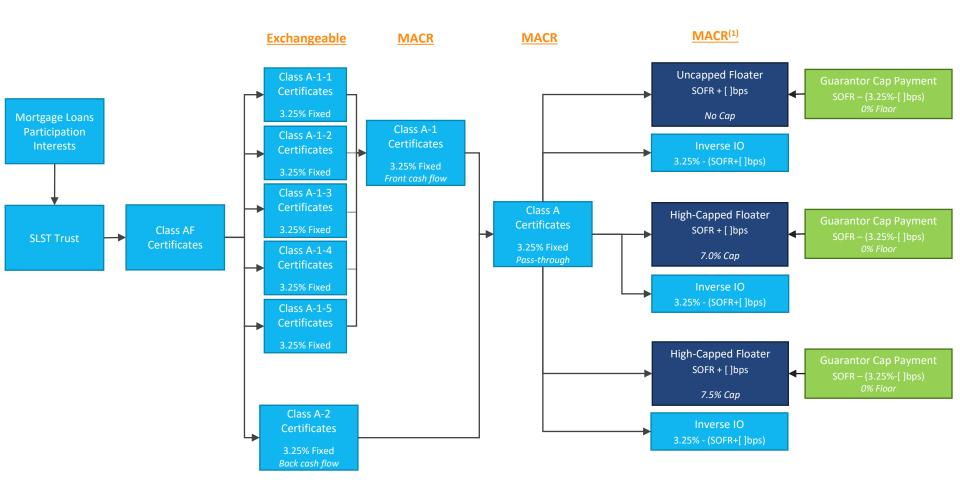
- Guaranteed by Freddie Mac
- Fixed Rate Coupon
- The Class A-2 final maturity date is at year 10
- The Majority Representative may call the deal at year 5 and monthly thereafter. In such case, the Class A-2 Certificates will receive 100% of the Class Principal Amount

(1)	Pricing Assumptions	VPR	CDR	Severity	Optional Redemption/Clean-Up Call
	SLST 2018-2 and later	Ramp from 3% to 6% over 36 months	Ramp from 0% to 2% over 36 months	30%	Not Exercised
	K159		0% CPY		N/A

<sup>(2)</sup> Represents pricing level (spread to interpolated yield curve) as of the respective pricing date

## Indicative Uncapped / High-Capped Floaters Diagram





(1) Only Freddie Mac will be entitled to exchange the related MACR Certificates for the Guaranteed Floater Certificates on and after the Closing Date

Note: See Offering Circular for definitions and further details

## Key Transaction Features



CONFIDENTIAL SLST 2023-1 Prepared by Investments and Capital Greddie Markets Freddie Markets

## Performance Triggers and Structural Features



Terms/Structural Features	Description
Non-Current Mortgage Loan Percentage Trigger	For any Distribution Date if the Non-Current Mortgage Loan Percentage exceeds 300% of the current Credit Enhancement, the trigger is breached
Minimum Credit Enhancement Features	The Subordinate Certificates will not receive distributions of principal while the Credit Enhancement (initially 7.50%) is below the target Credit Enhancement of 12.50%. Prior to paying interest to the Subordinate Certificates, principal is paid to the Class AF <sup>(1)</sup> Certificates to maintain Credit Enhancement at the greater of (i) 7.50% and (ii) the highest Credit Enhancement achieved on any prior or the current Distribution Date (capped at 12.50%)
Mandatory Guarantor Repurchase Obligation	The obligation of the Guarantor to purchase the Class AF Certificates at the Mandatory Guarantor Repurchase Price if the Majority Representative does not exercise its Optional Redemption Right on or before the Distribution Date in October 2033. The amount paid by the Guarantor will be used to pay the outstanding Class Principal Amounts of the Class AF and any accrued and unpaid interest of the Class AF Certificates.
Optional Redemption	The Majority Representative, upon at least sixty (60) days prior written notice to the Guarantor, may exercise its Optional Redemption Right and redeem, after all distributions for such Distribution Date, the Class AF Certificates, the Class MI Certificate and the Subordinate Certificates on the Distribution Date in October 2028, and on any Distribution Date thereafter, at a price equal to the sum of:  (i) 100% of the Class Principal Amount of the Class AF Certificates plus any accrued and unpaid interest for the Class AF Certificates;  (ii) the Class MI Fair Market Value Price; and  (iii) 100% of the aggregate Class Principal Amount of the Subordinate Certificates plus any accrued and unpaid Current Interest due for such Distribution Date  The Majority Representative will also be required to pay any unreimbursed Servicing Advances, Pre-Existing Servicing Advances and any unpaid fees or expenses without regard to the applicable Expense Cap.
Clean-Up Call	10% Clean-Up Call may be exercised by the Majority Representative or jointly by the Servicers

<sup>(1)</sup> Principal payments distributed to the Class AF Certificates will be allocated sequentially to the Class A-1-2, Class A-1-3, Class A-1-4, Class A-1-5 and Class A-2 Certificates, if no Guarantor Nonpayment Event exists, and pro rata (based on their respective outstanding Class Principal Amounts) if a Guarantor Nonpayment Event exists

Note: See Offering Circular for definitions and further details

## Majority Representative and Retention Requirements



- The Retained Certificateholder will at all times be the "Majority Representative" unless:
  - o the Class Principal Amounts of the Retained Certificates are all reduced to zero; or
  - o any of the Retained Certificates are sold in violation of the PSA
  - If any of the above occur, the Retained Certificateholder will no longer be the Majority Representative and there will be no successor Majority Representative appointed
- Any Majority Representative will have the:
  - Optional Redemption Right;
  - Right to exercise the Clean-up Call; and
  - o Right to terminate the Collateral Administrator and the obligation to replace the Collateral Administrator
- Retention Requirements
  - The Purchaser will be required to retain 100% of the Class M, Class B and Class XS Certificates, and any related MACR
     Certificates exchanged therefor, for at least 2 years post-closing
  - After year 2 to year 5 post-closing, the Purchaser or the Retained Certificateholder, as applicable, will have the right to sell all (but not less than all) of the Retained Certificates to a single subsequent purchaser
  - After year 5 post-closing, the Retained Certificateholder or any holders of the Class M Certificates, as applicable, will have the right to sell some or all of the Class M Certificates and the Retained Certificates if the Retained Certificates Sales Thresholds are met, provided that all (but not less than all) of the Retained Certificates are sold to a single subsequent purchaser

# Servicing and Program Support



CONFIDENTIAL SLST 2023-1 Prepared by Investments and Capital Markets © Freddie Ma

## Servicing and Collateral Oversight



The Collateral Administrator, if any, and Guarantor each have responsibilities for management of the collateral and servicing.

#### **COLLATERAL ADMINISTRATOR**

- General oversight of the Servicer(s)
- Consent, withhold consent or waive the right to consent to the Servicers':
  - Strategy for implementing foreclosure alternatives and administration of defaulted loans
  - Property valuations and sale of any REO properties
  - Litigation settlement offers
- Review alleged Material Breaches, Collateral Deficiency Losses and Existing Lien Losses, and issue Notices of Breach or Indemnification to Freddie Mac

#### **GUARANTOR OVERSIGHT AND SERVICING REMEDY MANAGEMENT PROCESS**

- Servicers provide monthly data to Freddie Mac as Guarantor
- Guarantor monitors remittance data and may request additional documentation to evaluate Servicers' compliance with the PSA
- If a servicing defect is identified, the Guarantor may determine if it is the result of a servicing violation, and whether or not it can be remedied:
  - Where the defect can be remedied, the Servicer will be required to remedy the defect within the servicing correction period of 90 days
  - Where the defect cannot be remedied (e.g., extinguishes the lien, etc.), the Servicer may be issued a servicing remedy letter including a servicing remedy amount
- The servicing remedy amount is determined by the Guarantor and is payable by the Servicer to compensate for damages, expenses and losses resulting from the servicing defect

## Post-Securitization Servicing Requirements



#### Modification, Payment Deferral and Other Loss Mitigation

#### **Eligibility**

Borrower must be 60+ days delinquent or in imminent default as determined by the Servicer

#### Limits

- Servicer must evaluate eligible borrower first for a Payment Deferral, and then a Modification, subject to the PSA
- If the sole change to a term of an Eligible Loan is the deferral of delinquent principal and interest amounts (i.e., a Payment Deferral), it is not considered a Modification. For the avoidance of doubt, if there is deferral of principal and interest amounts along with another change or variance, such as a deferral of taxes and insurance or an extension of the term, such change will be considered a Modification
- After the Closing Date, a Payment Deferral for a Mortgage Loan may not defer more than twelve (12) months of delinquent principal and interest payments, cumulatively
- A Modification must meet the following criteria:
  - No more than 1 Modification every 12 months, and no more than 2 total Modifications after the Closing Date<sup>(1)</sup>
  - No principal forgiveness for any loan where resulting post-mod MTMLTV<sup>(2)</sup> (using interest bearing balance) is less than 105%
  - o No principal forbearance for any loan where resulting post-mod MTMLTV<sup>(2)</sup> (using interest bearing balance) is less than 80%
- No short payoffs (including forbearance amounts) unless eligibility criteria above is met and the Servicer determines such action to be in the best interest of certificateholders
- The Servicer may not solicit performing borrowers for loss mitigation

## Post-Securitization Servicing Requirements (continued)



#### Servicer Affiliate

- The Servicer can't acquire lender placed insurance from any affiliate
- If the Servicer obtains property valuation, preservation, or disposition services from an affiliate, the Servicer may not receive incentive based compensation, and the costs of services must be reasonable and at market levels

#### Cap on Advances

 Any advance amount exceeding a predetermined cap will require advance notice to the Guarantor and the Trustee and non-objection from the Guarantor in order to be reimbursable

#### Valuation Requirements

- Each Servicer must comply with the valuation waterfall below when determining the valuation to be used in evaluating for certain loss mitigation alternatives as described in the PSA (e.g. Modification, short sale, short payoff, deed-in-lieu of foreclosure)
  - o Step 1: Obtain BPO and Home Value Explorer® ("HVE®") valuations
  - Step 2: If the BPO value is within +/- 15% of the HVE® value, then the Servicer must use the BPO valuation
  - Step 3: If an HVE® value is not available or the BPO value is outside +/- 15% of the HVE® value, then the Servicer must obtain a second BPO value from a non-affiliated broker
  - Step 4: If the Servicer is required to order a second BPO valuation, the Servicer must use the higher of the two BPO valuations

## **SLST Program Support**



#### Financing for certain SLST Guaranteed Classes

- Freddie Mac offers repo financing for certain SLST guaranteed tranches (except IOs) to approved counterparties
- Eligible for financing under the BNY Mellon MBS Tri-party Repo
- Acceptable collateral to pledge to all FHLBs

#### Models & Data Vendors

- Bloomberg
  - Password:

"SSAP <go>" then enter "SLST231" in box and press <go>

Natively supports pricing speed: 100 PPS

"SLST 2023-1 M <Mtge> YT NEW 100 PPS <go>"

Model projections: BTM calls a version of the Bloomberg Transition Model fit to similar collateral

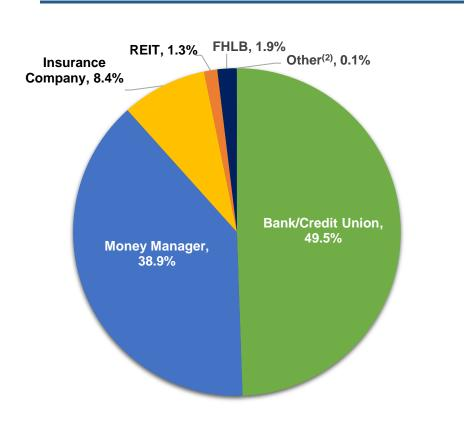
"SLST 2023-1 M < Mtge> BCMV < go>"

- Yield Book
  - <u>Link</u>: https://www.yieldbook.com/m/home/index.shtml
  - Deal Name: SLST23.1
- Historical Cohort Data
  - A mapping file is available to track loan performance pre and post securitization for SCRT and SLST loans in the Single Family Loan Level Dataset (SFLLD)
  - Access to the SFLLD: http://www.freddiemac.com/research/datasets/sf\_loanlevel\_dataset.page
  - Reperforming Loan ID Match FAQ: http://www.freddiemac.com/fmac-resources/research/pdf/rpl\_loan\_id\_match\_faq.pdf
- Loan-Level Data (Post-Issuance)
  - US Bank Trust Gateway: Provides monthly loan-level remittance data
    - <u>Link</u>: http://www.freddiemac.com/research/datasets/sf\_loanlevel\_dataset.page
  - CoreLogic: Redistributes loan-level remittance data
  - o 1010data: Redistributes loan-level remittance data in the form of an aggregated dataset (stacked for each deal and month)
    - <u>Link</u>: https://www.1010data.com/industries/financial-services/fixed-income/
    - SCRT/SLST dataset path: pub.fin.risk\_share.fhlmc\_rpl.monthly

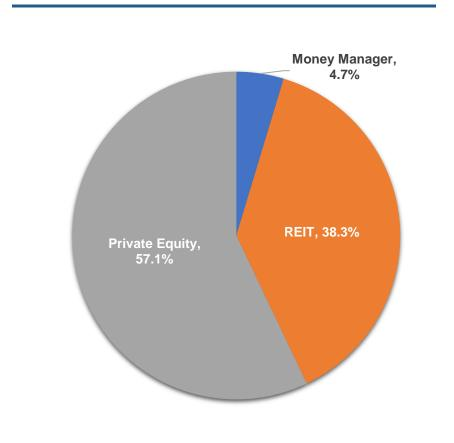
## SLST Investor Types<sup>(1)</sup>



#### **Guaranteed Certificates**



#### **Non-Guaranteed Certificates**



<sup>(1)</sup> As determined by market value and reflected as of issuance for all SLST transactions from SLST 2018-1 to SLST 2022-2 (2) "Other" is comprised of Dealers and Hedge Funds

## Historical Deal Performance and Model Data

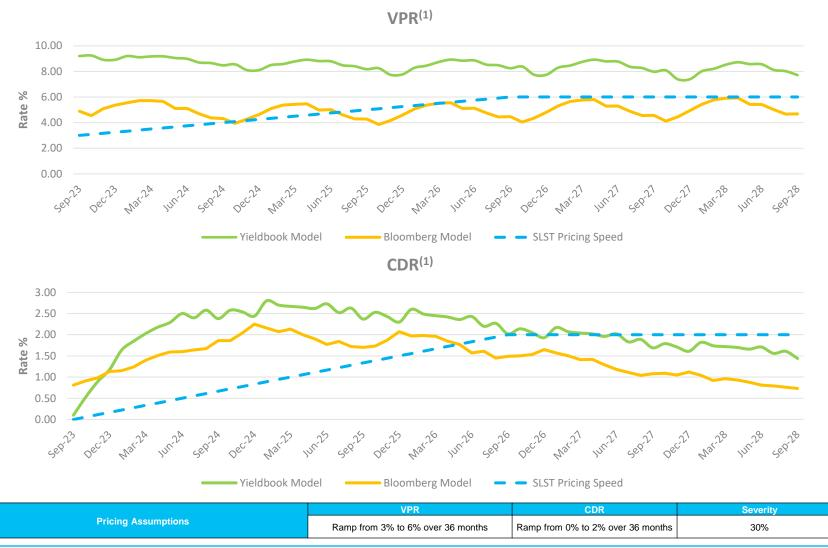


CONFIDENTIAL SLST 2023-1 Prepared by Investments and Capital Markets © Freddie Ma

## SLST 2023-1 Projected Model Speeds



31

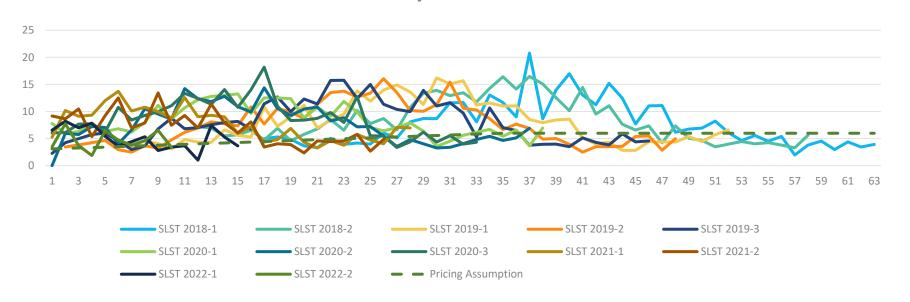


Note: SLST Pricing Speed, Bloomberg and Yield Book Model VPRs begin in month 1 of the transaction (1) Using Yieldbook Model as of October 11, 2023

## SLST 2023-1 Historical Speeds



#### 1-Month VPR By Months After Issuance<sup>(1)</sup>



#### **SLST 2023-1 – WAL Table**<sup>(2)</sup>

Class	50% PPS	100% PPS	150% PPS	200% PPS	250% PPS
SLST 2023-1 A-1 Certificates	6.40	5.30	4.39	3.66	3.15
SLST 2023-1 A-2 Certificates	10.00	10.00	10.00	9.84	9.36

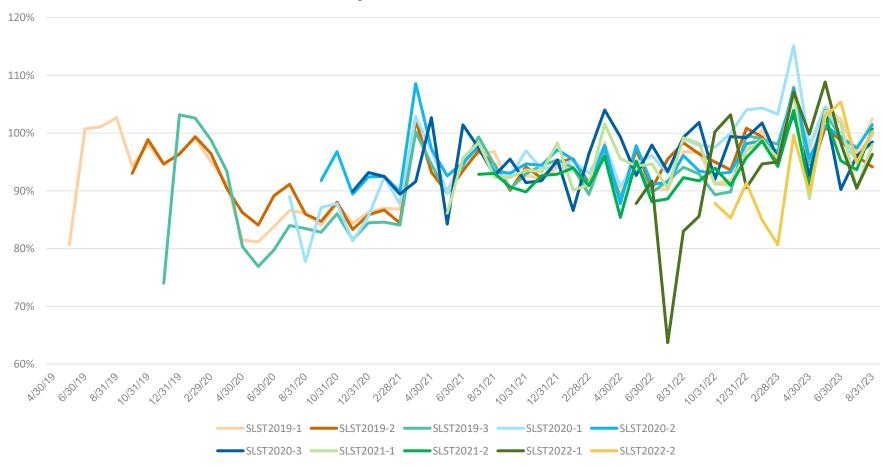
<sup>(1)</sup> Total prepayments as of September 2023 remittance data for SLST 2018-1 through SLST 2022-2. Data source: Bloomberg

<sup>(2)</sup> Based on preliminary cashflow projections at various percentages of the SLST 2023-1 Pricing Assumption VPR ramp

## **SLST Historical Cashflow**



#### % Scheduled Payments Made By Calendar Month (1)(2)



<sup>(1)</sup> Weighted by ending total UPB as of September remittance date (8/31/2023 cut-off date) for SLST 2019-1 through SLST 2022-2. Data source: 1010data

<sup>2)</sup> It is assumed that: (a) if a loan is modified or liquidated in the current cycle, no payment is made; and (b) actual number of payments made is calculated as the number of months due date moved forward compared to the prior cycle

## Historical Cohort Performance



CONFIDENTIAL SLST 2023-1 Prepared by Investments and Capital Markets © Freddie Ma

## Cohort Stratifications<sup>(1)(5)</sup>



	C1-5	D30-D60	D90-D150
Data as of Date	6/30/2017	6/30/207	6/30/2017
Loan Count	7,963	7,398	2,127
% of Loans Modified	92%	93%	76%
% of Loans on a Forbearance Plan	0%	0%	1%
Total UPB (including forborne UPB) in millions	1,378	1,288	370
Forborne UPB in millions	115	117	27
% UPB Forborne	8.3%	9%	7.3%
% Loans with a Forbearance Modification	46%	49%	39%
Avg. Loan Size	173,073	174,099	174,158
Weighted Average Mortgage Rate at Origination <sup>(2)</sup>	5.9%	6.0%	5.6%
Weighted Average Current Mortgage Rate(2)	4.0%	4.0%	4.1%
Weighted Average Effective Mortgage Rate(3)	3.7%	3.6%	3.8%
Weighted Average Remaining Maturity (months)	407	404	388
Weighted Average Loan Age from Origination (months)	117	121	107
Weighted Average Age Since Modification (months)	31	36	25
Weighted Average LTV at Origination	81	80	81
Weighted Average AVM (HVE) LTV	74	74	75
Weighted Average Updated LTV based on FHFA Index <sup>(4)</sup>	79	79	79
Weighted Average Credit Score at Origination	686	682	684
% of Loans with I/O Term at Origination	-	_	-
% of Loans with Mortgage Insurance	27%	26%	27%
Avg Number of Months Clean Pay	3	0	0
% of Loans w/ 1-5 Months Clean Pay History	100%	0%	0%
% of Loans w/ 6-11 Months Clean Pay History	0%	0%	0%
% of Loans at Least 12 Months Clean Pay History	0%	0%	0%
% of Loans at D30	0%	73%	0%
% of Loans at D60	0%	27%	0%
% of Loans at D90-D150	0%	0%	100%

<sup>(1)</sup> Cohort is constructed from Freddie Mac's Standard Single-Family Loan-Level Dataset, with certain assumptions as of June 2017, using loans with characteristics similar to those in the SLST program

<sup>(2)</sup> Note rates are weighted by Interest Bearing Unpaid Principal Balance

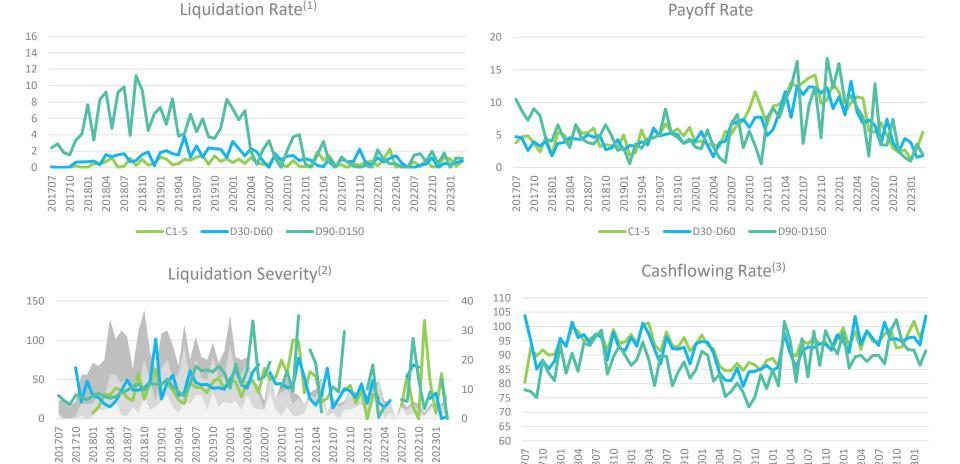
<sup>(3)</sup> Note rate multiplied by ratio of the aggregate unpaid interest bearing balance over the aggregate UPB of the mortgage loans as of the prior month

<sup>(4)</sup> Updated LTVs estimated based on the FHFA Home Price Index values available at that time

<sup>(5)</sup> Freddie Mac's Standard Single-Family Loan-Level Dataset excludes adjustable-rate mortgage loans

## Cohort Historical Performance by Delinquency Status





D30-D60 liquidation count (RHS)

D90-D150

 D30-D60

C1-5 Liquidation count (RHS)

■ D90-D150 D30-D60

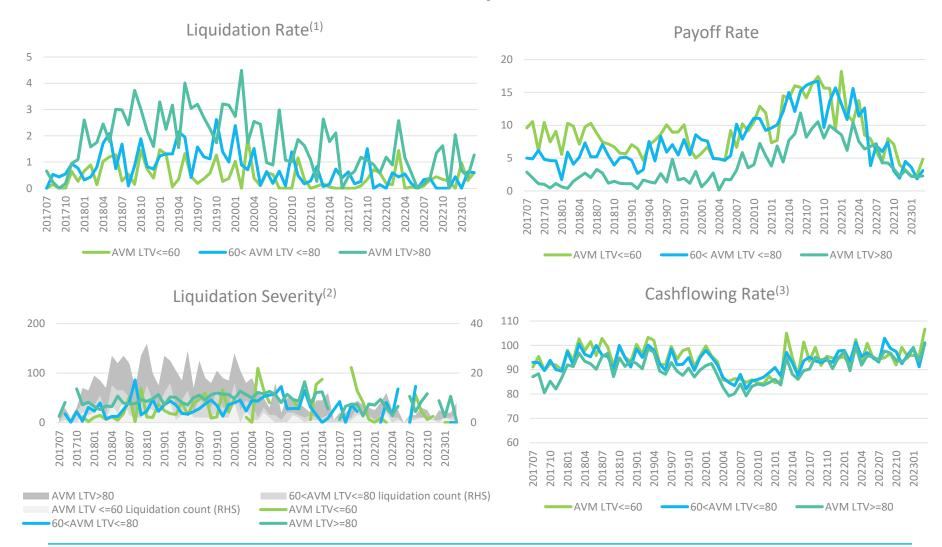
<sup>(1)</sup> Cohort excludes repurchases. Data set includes loans similar in characteristics/delinquency status to those in the SLST program, based on the cohort on page 35

<sup>(2)</sup> Delinquent interest at liquidation is excluded from the severity in SFLLD in order to be consistent with SLST remittance and reporting. Severity is floored at 0

<sup>(3)</sup> It is assumed that: (a) if a loan is modified or liquidated in the current cycle, no payment is made; (b) actual number of payments made is calculated as number of months due date moved forward compared to prior cycle

## Cohort Historical Performance by LTV





<sup>(1)</sup> Cohort excludes repurchases. Data set includes loans similar in characteristics/delinquency status to those in the SLST program, based on the cohort on page 35

<sup>(2)</sup> Delinquent interest at liquidation is excluded from the severity in SFLLD in order to be consistent with SLST remittance and reporting. Severity is floored at 0

<sup>(3)</sup> It is assumed that: (a) if a loan is modified or liquidated in the current cycle, no payment is made; (b) actual number of payments made is calculated as number of months due date moved forward compared to prior cycle

## Data Stratifications



CONFIDENTIAL SLST 2023-1 Prepared by Investments and Capital Markets © Freddie Ma



#### **Product Type**

	Number of Mortgage Loans	Aggregate Unpaid Principal Balance (\$)	Aggregate Unpaid Principal Balance (%)
Fixed-Rate	2,029	299,665,913	96.67
Step-Rate	40	6,760,190	2.18
Adjustable-Rate	25	3,552,993	1.15
Total:	2.094	309.979.096	100.00

#### **Unpaid Principal Balance (\$)**

	Number of Mortgage Loans	Aggregate Unpaid Principal Balance (\$)	Aggregate Unpaid Principal Balance (%)
0.01 to 100,000.00	884	54,661,003	17.63
100,000.01 to 200,000.00	690	98,967,077	31.93
200,000.01 to 300,000.00	311	75,517,730	24.36
300,000.01 to 400,000.00	138	47,038,297	15.17
400,000.01 to 500,000.00	52	22,571,441	7.28
Greater than or equal to 500,000.01	19	11,223,548	3.62
Total:	2,094	309,979,096	100.00
Minimum:	7,217.56		
Maximum:	724,123.45		
Average:	148,032.04		

#### **Current Credit Score**

	Number of Mortgage Loans	Aggregate Unpaid Principal Balance (\$)	Aggregate Unpaid Principal Balance (%)
Not Available	130	12,813,973	4.13
401 to 450	1	194,172	0.06
451 to 500	120	19,810,828	6.39
501 to 550	472	72,487,734	23.38
551 to 600	602	84,373,652	27.22
601 to 650	437	63,905,140	20.62
651 to 700	237	39,073,062	12.61
701 to 750	60	11,020,557	3.56
751 to 800	27	5,202,878	1.68
801 to 850	8	1,097,100	0.35
Total:	2,094	309,979,096	100.00
Non-Zero Minimum:	415		
Maximum:	814		
Non-Zero Weighted Average:	590		

#### **Current Mortgage Rate (%)**

	Number of	Aggregate Unpaid	Aggregate Unpaid
	Mortgage Loans	Principal Balance (\$)	Principal Balance (%)
Less than or equal to 2.500	8	1,460,932	0.47
2.501 to 3.000	237	46,936,694	15.14
3.001 to 3.500	225	36,004,732	11.62
3.501 to 4.000	360	60,821,500	19.62
4.001 to 4.500	308	52,555,688	16.95
4.501 to 5.000	277	44,865,278	14.47
5.001 to 5.500	174	24,714,650	7.97
5.501 to 6.000	167	16,122,138	5.20
6.001 to 6.500	132	11,626,073	3.75
6.501 to 7.000	105	9,074,915	2.93
7.001 to 7.500	48	2,767,076	0.89
7.501 to 8.000	27	1,673,206	0.54
8.001 to 8.500	16	819,210	0.26
8.501 to 9.000	5	231,082	0.07
9.001 to 9.500	4	280,337	0.09
9.501 to 10.000	1	25,586	0.01
Total:	2,094	309,979,096	100.00
Minimum:	2.000		
Maximum:	9.875		
Weighted Average*:	4.322		

<sup>\*</sup>Weighted by Interest Bearing Unpaid Principal Balance only.

#### **BPO Current Loan-to-Value (%)**

Di G Gairont Esair to Varas (70)			
	Number of Mortgage Loans	Aggregate Unpaid Principal Balance (\$)	Aggregate Unpaid Principal Balance (%)
Less than or equal to 50.00	1,526	187,551,887	60.50
50.01 to 60.00	266	53,307,950	17.20
60.01 to 70.00	146	30,656,595	9.89
70.01 to 80.00	75	20,208,612	6.52
80.01 to 90.00	42	9,779,870	3.16
90.01 to 100.00	17	3,836,635	1.24
100.01 to 110.00	6	1,166,529	0.38
110.01 to 120.00	3	810,040	0.26
120.01 to 130.00	6	1,564,530	0.50
130.01 to 140.00	1	220,594	0.07
Greater than or equal to 150.01	6	875,856	0.28
Total:	2,094	309,979,096	100.00
Minimum:	1.33		
Maximum:	208.36		
Weighted Average:	46.74		
			20



#### **AVM Current Loan-to-Value (%)**

	Number of Mortgage Loans	Aggregate Unpaid Principal Balance (\$)	Aggregate Unpaid Principal Balance (%)
Less than or equal to 50.00	1,656	204,055,320	65.83
50.01 to 60.00	235	53,013,978	17.10
60.01 to 70.00	121	31,266,714	10.09
70.01 to 80.00	46	12,578,923	4.06
80.01 to 90.00	21	5,289,036	1.71
90.01 to 100.00	6	1,334,978	0.43
100.01 to 110.00	5	1,409,856	0.45
110.01 to 120.00	3	809,698	0.26
120.01 to 130.00	1	220,594	0.07
Total:	2,094	309,979,096	100.00
Minimum:	2.00		
Maximum:	126.00		
Weighted Average:	44.03		

#### Remaining Term to Maturity(2) (months)

121 to 180 170 14 181 to 240 87 17	8,592,147 2.77 4,065,089 4.54 1,371,773 3.67
181 to 240 87 11	<i>'</i>
	1 271 772 2 67
241 to 300 86 13	1,371,773
	3,976,001 4.51
301 to 360 84 15	5,771,096 5.09
361 to 420 289 45	5,523,992 14.69
421 to 480 1,242 200	0,678,998 64.74
Total: 2,094 309	9,979,096 100.00
Minimum: 16	
Maximum: 478	
Weighted Average: 400	

#### **Occupancy Type at Origination**

	Number of Mortgage Loans	Aggregate Unpaid Principal Balance (\$)	Aggregate Unpaid Principal Balance (%)
Principal Residence	1,972	294,066,553	94.87
Investment Property	81	10,257,612	3.31
Second Home	41	5,654,931	1.82
Total:	2,094	309,979,096	100.00

#### Loan Age from Modification or PDP(1)(2)(months)

	Number of	Aggregate Unpaid	Aggregate Unpaid
	Mortgage Loans	Principal Balance (\$)	Principal Balance (%)
Not Modified	332	32,965,060	10.63
Less than or equal to 12	341	57,163,689	18.44
13 to 24	804	130,151,598	41.99
25 to 36	171	26,843,431	8.66
37 to 48	88	12,782,251	4.12
49 to 60	85	11,869,732	3.83
61 to 72	94	14,890,465	4.80
73 to 84	49	6,995,701	2.26
85 to 96	41	5,008,273	1.62
97 to 108	32	3,403,607	1.10
109 to 120	18	2,779,511	0.90
121 to 132	11	1,405,303	0.45
133 to 144	8	1,281,314	0.41
145 to 156	10	1,101,730	0.36
157 to 168	6	899,039	0.29
169 to 180	2	296,944	0.10
181 to 192	1	97,690	0.03
Greater than or equal to 193	1	43,759	0.01
Total:	2,094	309,979,096	100.00

#### **Loan Purpose at Origination**

	Number of Mortgage Loans	Aggregate Unpaid Principal Balance (\$)	Aggregate Unpaid Principal Balance (%)
Purchase	780	124,015,886	40.01
No Cash-out Refinance	732	102,132,790	32.95
Cash-out Refinance	581	83,786,661	27.03
Refinance – Not Specified	1	43,759	0.01
Total:	2,094	309,979,096	100.00

(1) Calculation uses the most recent modification date or Freddie Mac PDP

<sup>(2)</sup> Calculation based on next due date



#### **Property Type at Origination**

	Number of Mortgage Loans	Aggregate Unpaid Principal Balance (\$)	Aggregate Unpaid Principal Balance (%)
Single Family	1,655	234,260,133	75.57
Planned Unit Development	313	59,407,480	19.16
Condominium	99	14,646,019	4.72
Manufactured Housing	26	1,479,738	0.48
Co-operative	1	185,725	0.06
Total:	2,094	309,979,096	100.00

#### Geographic Concentration of the Mortgaged Properties (State)

	Number of Mortgage Loans	Aggregate Unpaid Principal Balance (\$)	Aggregate Unpaid Principal Balance (%)
California	167	40,114,810	12.94
Texas	201	26,169,665	8.44
New York	112	24,587,699	7.93
Florida	134	21,162,215	6.83
Illinois	95	16,375,146	5.28
Other	1,385	181,569,562	58.57
Total:	2.094	309.979.096	100.00

#### **Number of Remaining Steps of Step-Rate Mortgage Loans**

	Number of Mortgage Loans	Aggregate Unpaid Principal Balance (\$)	Aggregate Unpaid Principal Balance (%)
0	40	6,760,190	100.00
Total:	40	6,760,190	100.00

#### Clean Pay History (months)\*

	Number of Mortgage Loans	Aggregate Unpaid Principal Balance (\$)	Aggregate Unpaid Principal Balance (%)
None	992	147,431,629	47.56
1 to 5	493	72,409,258	23.36
6 to 11	583	86,548,506	27.92
Greater than or equal to 12	26	3,589,703	1.16
Total:	2,094	309,979,096	100.00

<sup>\*</sup> Calculated using the MBA method.

#### **Current Delinquency Status\***

	Number of	Aggregate Unpaid	Aggregate Unpaid
	Mortgage Loans	Principal Balance (\$)	Principal Balance (%)
Current	1,028	155,317,527	50.11
30 to 59 Days Delinquent	471	73,154,762	23.60
60 to 89 Days Delinquent	243	37,065,099	11.96
90 to 119 Days Delinquent	100	15,043,705	4.85
120 to 149 Days Delinquent	62	6,698,526	2.16
150 to 179 Days Delinquent	30	3,330,743	1.07
Bankruptcy - Current	74	7,229,940	2.33
Bankruptcy - 30 to 59 Days Delinquent	35	5,265,982	1.70
Bankruptcy - 60 to 89 Days Delinquent	35	4,156,707	1.34
Bankruptcy - 90 to 119 Days Delinquent	8	800,480	0.26
Bankruptcy - 120 to 149 Days Delinquent	2	469,970	0.15
Bankruptcy - 150 to 179 Days Delinquent	6	1,445,655	0.47
Total:	2,094	309,979,096	100.00

<sup>\*</sup> Calculated using the MBA method.



#### **Temporary Forbearance Plan**

	Number of Mortgage Loans	Aggregate Unpaid Principal Balance (\$)	Aggregate Unpaid Principal Balance (%)
No	2,094	309,979,096	100.00
Total:	2,094	309,979,096	100.00

#### Index (Adjustable-Rate Mortgage Loans Only)

	Number of Mortgage Loans	Aggregate Unpaid Principal Balance (\$)	Aggregate Unpaid Principal Balance (%)
1 Year CMT	13	1,398,421	39.36
1-Year Refinitiv USD IBOR			
Consumer Cash Fallback	11	1,943,491	54.70
6-Month Refinitiv USD IBOR			
Consumer Cash Fallback	1	211,081	5.94
Total:	25	3,552,993	100.00

#### Range of Gross Margin % (Adjustable–Rate Mortgage Loans Only)

	Number of Mortgage Loans	Aggregate Unpaid Principal Balance (\$)	Aggregate Unpaid Principal Balance (%)
2.001 to 2.250	12	2,154,572	60.64
2.501 to 2.750	13	1,398,421	39.36
Total:	25	3,552,993	100.00
Minimum:	2.250		
Maximum:	2.750		
Weighted Average:	2.447		

#### Months to Next Rate Adjustment Date (Adjustable-Rate Mortgage Loans Only)(1)

	Number of Mortgage Loans	Aggregate Unpaid Principal Balance (\$)	Aggregate Unpaid Principal Balance (%)
1	2	394,724	11.11
2	1	42,895	1.21
3	3	404,411	11.38
4	5	1,024,960	28.85
5	1	144,035	4.05
7	3	177,781	5.00
8	1	290,099	8.16
10	2	158,742	4.47
11	4	548,559	15.44
12	2	173,354	4.88
35	1	193,432	5.44
Total:	25	3,552,993	100.00
Weighted Average:	7		

<sup>(1)</sup> Calculation based on the related Adjustable-Rate Mortgage Loan's initial reset date, next payment due date and periodic adjustment frequency.

#### Periodic Adjustment Frequency (months) (Adjustable-Rate Mortgage Loans Only)

	Number of Mortgage Loans	Aggregate Unpaid Principal Balance (\$)	Aggregate Unpaid Principal Balance (%)
6	1	211,081	5.94
12	24	3,341,912	94.06
Total:	25	3,552,993	100.00



Range of Lifetime Minimum Rate % (Adjustable-Rate Mortgage Loans Only)

	Number of Mortgage Loans	Aggregate Unpaid Principal Balance (\$)	Aggregate Unpaid Principal Balance (%)
0.000	22	3,143,976	88.49
2.001 to 2.250	3	409,017	11.51
Total:	25	3,552,993	100.00

Lifetime Maximum Rate % (Adjustable–Rate Mortgage Loans Only)

	Number of Mortgage Loans		Aggregate Unpaid Principal Balance (\$)	Aggregate Unpaid Principal Balance (%)
7.501 to 8.000	2		356,355	10.03
8.001 to 8.500	2	2	492,595	13.86
9.001 to 9.500	4	4	355,245	10.00
9.501 to 10.000	3	3	352,248	9.91
10.001 to 10.500	5	5	413,928	11.65
10.501 to 11.000	7	7	1,276,496	35.93
11.001 to 11.500	1	1	95,045	2.68
13.001 to 13.500	1	1	211,081	5.94
Total:	25	5	3,552,993	100.00
Minimum:	7.875	5		
Maximum:	13.250	0		
Weighted Average:	10.067	7		

## SLST Transaction Comparison



CONFIDENTIAL SLST 2023-1 Prepared by Investments and Capital Markets © Freddie Ma

## **SLST Transaction Comparison**



Terms/ Structural Features	SLST 2019-1 May 2019 \$1,217 million	SLST 2019-2 September 2019 \$1,220 million	SLST 2019-3 November 2019 \$1,326 million	SLST 2020-1 July 2020 \$948 million	SLST 2020-2 September 2020 \$1,508 million	SLST 2020-3 November 2020 \$679 million	SLST 2021-1 May 2021 \$844 million	SLST 2021-2 July 2021 \$803 million	SLST 2022-1 May 2022 \$407 million	SLST 2022-2 October 2022 \$230 million	SLST 2023-1 October 2023 \$310 million
Guaranteed Certificates	A-1 <sup>(1)</sup> – Fixed (front sequential) A-2 <sup>(1)</sup> – Fixed (back sequential) AF <sup>(2)</sup> – Fixed/Floating										Additional Front Sequentials. Uncapped and High-Capped Floaters
Representation and Warranty Sunset	18 Months										
Tax Structure	REMIC REMIC/REO Trus										
Cashflow Triggers	Single Delinquency Trigger										
Initial Credit Enhancement	22.63%	21.44%	19.37%	23.00%		21.00%	8.00%	11.00%	10.50%	12.50%	7.50%
Maximum Equity Leakage	Excess above the amount needed to maintain Guaranteed Certificates Target Credit Enhancement										
Target Credit Enhancement	29.63%	28.44%	26.36%	30.00%		28.00%	13.00%	16.00%	15.50%	17.50%	12.50%
Optional Redemption	At years 4, 5, 7 and annually thereafter (subject to Redemption Prices of 102%, 101%, and 100%, respectively, for the Class AF Certificates)  At years 4, 5, 7 and annually thereafter (subject to Redemption Prices of 104%, 103%, and 100%, respectively, for the Class AF Certificates)  (3)								(3)	At year 5 and monthly thereafter at par	
Guarantor Repurchase of Guaranteed Certificates	Mandatory at year 10										
Excess Servicing Strip <sup>(4)</sup>	42.5 bps – Aggregate of Servicing Fee Rate, Guarantor Oversight Fee Rate and Collateral Administrator Fee Rate										
Subordinate Certificate Retention Requirements	M-1, M-2, M	I-1, M-2, M-3, B and XS M-2, M-3, B and XS M, B and					M, B and XS				
Servicer		SPS		SLS→SPS	SPS	SMS→ Selene	SLS	SPS, CLS→SPS	SLS, SMS→SPS	RPS, SPS→SPS	SLS, SMS

<sup>(1)</sup> Exchangeable Certificates or Modifiable and Combinable REMIC Certificates ("MACR Certificates"), as applicable

<sup>(2)</sup> Class AF Certificates are collateral for Class A-1 and Class A-2 Certificates. In SLST 2023-1, the Class A-1 Certificates are exchangeable with the Class A-1-1, Class A-1-2, Class A-1-3, Class A-1-4 and Class A-1-5 Certificates

<sup>(3)</sup> At years 4, 5, 7 and annually thereafter (subject to Redemption Prices of 102%, 101%, and 100%, respectively, for the Class AF Certificates)

<sup>(4)</sup> Collateral Administrator performs the same role across deals

## Historical SLST Collateral (at Settle)



	Description	SLST 2019-1	SLST 2019-2	SLST 2019-3	SLST 2020-1	SLST 2020-2	SLST 2020-3	SLST 2021-1	SLST 2021-2	SLST 2022-1	SLST 2022-2
	As of Date	4/30/2019	8/31/2019	10/31/2019	6/30/2020	8/31/2020	10/31/2020	4/30/2021	6/30/2021	4/30/2022	9/30/2022
	% Modified	100%	100%	100%	100%	89%	89%	66%	88%	86%	94%
	% Freddie Mac PDP Only	0%	0%	0%	0%	6%	5%	8%	6%	7%	3%
General	Loan Count	7,604	7,073	8,121	6,026	10,185	4,486	6,814	5,139	2,731	1,326
a e	Total UPB (including forborne UPB) in millions of USD	\$1,217	\$1,220	\$1,326	\$948	\$1,508	\$638	\$809	\$772	\$386	\$230
ŏ	Forborne UPB in millions of USD	\$82	\$96	\$80	\$64	\$105	\$41	\$35	\$66	\$27	\$20
	% UPB Forborne	6.7%	7.9%	6.0%	6.8%	7.0%	6.4%	4.3%	8.6%	7.1%	8.8%
	% of Loans with a Forbearance UPB	33.8%	42.5%	32.3%	34.7%	44.5%	45.3%	33.8%	55.0%	49.4%	49.8%
	Avg. Loan Size in thousands of USD	\$160	\$173	\$163	\$157	\$148	\$142	\$119	\$150	\$141	\$174
g)	Weighted Average Note Rate at Origination <sup>(1)</sup>	6.1%	6.2%	5.9%	5.8%	6.2%	5.9%	5.7%	6.1%	5.6%	6.0%
Rate	Weighted Average Current Note Rate <sup>(1)</sup>	4.5%	4.5%	4.5%	4.6%	4.7%	4.7%	5.0%	4.6%	4.6%	4.2%
Note	Weighted Average Effective Note Rate <sup>(2)</sup>	4.2%	4.1%	4.3%	4.2%	4.4%	4.4%	4.8%	4.2%	4.3%	3.8%
ž	Weighted Average Terminal Note Rate <sup>(1)(3)</sup>	4.6%	4.6%	4.6%	4.6%	4.7%	4.8%	5.1%	4.7%	4.7%	4.2%
	Weighted Average Terminal Effective Note Rate <sup>(2)(3)</sup>	4.3%	4.2%	4.3%	4.3%	4.4%	4.5%	4.8%	4.3%	4.3%	3.8%
	Weighted Average Loan Age from Origination (months) <sup>(6)</sup>	150	153	147	151	160	159	160	168	161	173
	Weighted Average Loan Age from Modification (months) (4)(6)	55	64	51	54	50	42	34	38	30	27
	Weighted Average Remaining Term to Maturity (months) (6)	405	393	408	405	367	370	326	371	376 48%	410
a.	Weighted Average Updated LTV (FHFA Indexed) <sup>(5)</sup>	63%	64%	61%	60%	60%	57%	51%	59%	48% 46%	51% 57%
LTV/Credit Score	Weighted Average AVM Current LTV % of Loans with AVM Current LTV > 105%	67%	68%	66%	62%	65%	58%	49%	54% 2.0%	1.0%	4.9%
#	Weighted Average BPO Current LTV	5.5% 75%	5.8% 75%	4.9% 72%	4.2% 70%	4.9% 71%	3.6% 65%	1.0% 55%	63%	52%	4.9% 58%
ē	% of Loans with BPO Current LTV > 105%	75% 11.8%	75% 12.2%	72% 10.7%	70% 9.5%	10.2%	8.4%	3.6%	6.5%	2.3%	6.0%
ျွ	Non-Zero Weighted Average Credit Score at Origination	672	671	676	9.5%	667	673	3.6% 677	6.5%	679	673
- 5	Non-Zero Weighted Average Circuit Score at Origination  Non-Zero Weighted Average Current Credit Score	582	600	590	588	607	612	605	619	588	619
	% of Loans in Judicial Foreclosure State	44.9%	45.8%	49.6%	46.1%	45.2%	51.4%	46.0%	48.2%	46.9%	49.1%
	% of Loans with MI	15.6%	45.6% 14.5%	16.8%	17.9%	15.7%	15.5%	15.8%	15.3%	18.5%	18.4%
	% of Loans with Step-Rate at Modification	21.8%	29.8%	15.2%	14.3%	15.1%	11.6%	5.4%	12.4%	5.1%	6.7%
	Weighted Average Number of Months Clean Pay History	3	4	4	3	3	3	3.476	3	1	2
	% of Loans with 1-5 Months Clean Pay History	32%	28%	27%	28%	40%	42%	48%	43%	32%	33%
	% of Loans with 6-11 Months Clean Pay History	25%	30%	31%	31%	21%	16%	21%	18%	8%	16%
ē	% of Loans with 12+ Months Clean Pay History	0%	2%	3%	2%	2%	3%	2%	2%	0%	1%
Pay History	% of Loans that are Current	57%	59%	61%	60%	63%	61%	70%	63%	41%	50%
	% of Loans that are 30-59 Days Delinguent	32%	29%	28%	20%	22%	25%	21%	24%	27%	18%
Pa	% of Loans that are 60-89 Days Delinquent	11%	12%	11%	10%	11%	10%	8%	11%	16%	13%
	% of Loans that are 90+ Days Delinquent	0%	0%	0%	10%	4%	4%	1%	2%	17%	18%
	Servicer	SPS	SPS	SPS	SLS	SPS	SMS	SLS	SPS, CLS	SLS, SMS	RPS, SPS

<sup>(1)</sup> Weighted by Interest Bearing Unpaid Principal Balance only

<sup>(2)</sup> Note rate multiplied by the ratio of the aggregate Interest Bearing Unpaid Principal Balance over the aggregate Unpaid Principal Balance

<sup>(3)</sup> Weighted average of the fixed or maximum step-rate over the life of each Mortgage Loan. Excludes any adjustable-rate Mortgage Loans

<sup>(4)</sup> Modification date is based on the later of the PDP and non-PDP for deals up to and including SLST 2018-2. Beginning with SLST 2019-1, modification date excludes any PDPs

<sup>(5)</sup> The updated LTVs were estimated based on the FHFA Home Price Index values as of the Cut-Off Date

<sup>(6)</sup> Calculated based on the next due date